





Modular Homes

Bungalow

MAPLE LEAF HOMES

Every Maple Leaf Home is manufactured with high quality materials by experienced craftsmen. You can take comfort in knowing that your investment will be protected by some of the best warranties in the Industry.

- One year Maple Leaf Home manufacturer's warranty against defects in materials and workmanship.
- Limited lifetime warranty on roofing shingles provided by shingles manufacturer.
- Limited lifetime warranty on vinyl siding provided by siding manufacturer.
- Limited lifetime warranty on fixtures provided by fixtures manufacturer.
- Limited lifetime warranty available on windows by the window manufacturer.
- 10 year limited structural warranty available through Atlantic Home Warranty Corporation (available in Atlantic Canada).



WHY CHOOSE A MAPLE LEAF HOME?



All Maple Leaf Homes include these standard features:

- Limited lifetime warranty on roof shingles
- 30 year warranty on windows

- Locally owned and operated since 1985
- Award winning manufacturer for energy efficiency and customer satisfaction
- Industry leading manufacturer of energy efficient homes
- Energuide and Energy-Star certified builder
- Over 30 convenient locations to serve you better throughout Atlantic Canada, Quebec, Ontario and the New England States
- The most comprehensive warranties in the industry to protect your investment
- High quality custom cabinetry and interior finishes
- Efficiently manufactured indoors in a controlled environment
- In-plant quality control for every step of the manufacturing process ensures a top quality product that meets or exceeds the most up to date building codes
- Accurate scheduling no weather delays
- No cost overruns no waiting for sub contractors
- Environmentally friendly production waste is reduced and recycling is maximized
- Plywood floor and wall construction
- Pre-engineered and individually custom built
- Premium building materials to assure top performance and service
- Professionally designed plans to ensure functionality for comfortable living
- Quality and innovations that are responsive to your living needs and wishes
- Custom designed plans
- Limited lifetime warranty on vinyl siding
- High quality designer cabinets
- Kiln dried lumber
- Quality plumbing fixtures
- Plywood floor and wall construction
- Painted wood interior trim (no MDF)
- Energy efficient

SIGNATURE BUNGALOW / RANCH



3 bedrooms 2 bathrooms

OPTIONS Roof Pitch = 7/12

Roof Pitch - 7/12 Center Module & 10/12 Side Modules

9ft. Walls in center module, 8ft. Walls in side modules

R22 wall insulation / R31 floor insulation / R50 roof insulation

Board & batten siding – vinyl shake siding at peak of gables

Kohltech front door – fiberglass fir wood door w/ sidelites & transom, stained chestnut

Black casement by Kohltech windows & entrance systems

Sliding patio door

Iron ore trim & fascia

Timber framed front entry

Large covered porch

* Some items shown may be an option.

1,636 SQUARE FEET 68' x 32' DIMENSIONS

Custom entry bench

Quartz countertops in kitchen

Upgrade cabinets

Tile backsplash, 3"x6" subway tile

84" Island c/w 48" bartop Beverage station in living room

Optional stairs to basement

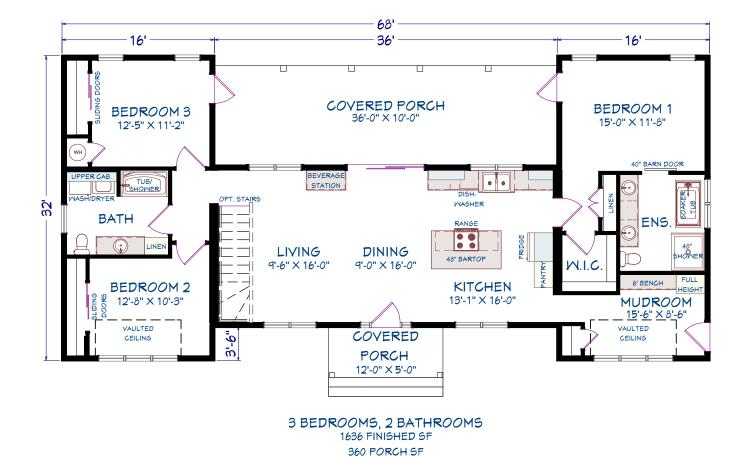
Vaulted ceilings in bedroom 2 & mudroom

Upgrade interior door, hardware & trim package

Upgrade plumbing fixtures & faucets

Upgrade LED lighting throughout

Appliances



1996 TOTAL SF





2 BEDROOMS

2 BATHROOMS

OPTIONS

Shed style roof – 1.25/12 Slope

R22 wall insulation - R50 roof insulation – R31 floor insulation

Natural eastern white cedar shingle siding

Kaycan urbanix vertical siding in recessed entry

Kohltech bronze front door – deco glass – full glass sidelight

Kohltech bronze back door with transom – full glass

Custom Kohltech windows – int. White & ext. Bronze

9 ft. Select series Kohltech sliding patio door – center operator with sliding screen door

Recessed entry with exterior shower and privacy wall

Durafusion luxury vinyl tile throughout

* Some items shown may be an option.

1,224 SQUARE FEET 68' x 18' DIMENSIONS

Horizontal white washed pine board dining room wall with 84" x 18" pine floating bench

Upgraded cabinets

Linen and full length washer/ dryer cabinets in laundry

Berkley interior door & trim package

Lever style door hardware, Canaropa "the flat" - chrome

White wash 1"x 6" square edge t&g interior pine ceilings throughout

Upgrade plumbing fixtures and faucets

Upgraded lighting throughout

Built in coffee station

Floating vanities with accent lighting

Appliances



2 BEDROOMS, 2 BATHROOMS 1224 TOTAL SF

HOMESTEAD BUNGALOW / RANCH



2 BEDROOMS 2 BATHROOMS

OPTIONS

Diamond kote board & batten siding

Casement windows c/w black out & inside trim

Garden doors c/w black out & inside trim

96" High 5 panel interior doors

Custom desk & bar

Window seat & bookcase around fireplace

Wood burning fireplace w/ stone & custom mantel

Upgraded lighting throughout – w/ interior & exterior downlights in various areas

* Some items shown may be an option.

1,462 SQUARE FEET 50' x 32' DIMENSIONS

Front entry bench w/ coat hooks

Cedar porch swing Rustic 7" wide hardwood

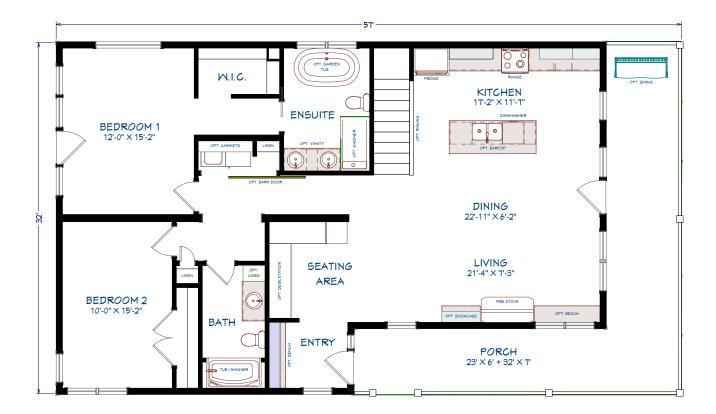
flooring 84" Custom barn door painted "old blue jeans"

9'-0" Ceiling

Roof extension over bedroom #1 garden door

Upgrade plumbing fixtures and faucets

Appliances



2 BEDROOMS, 2 BATHROOMS 1462 FINISHED SF 362 PORCH SF 1824 TOTAL SF

COUNTRYVIEW bungalow / ranch



2 BEDROOMS 1.5 BATHROOMS

OPTIONS

Upgrade vinyl siding w/ eastern white cedar shingles

Custom windows c/w black outside trim & white inside trim

Custom exterior doors c/w black outside trim & white inside trim

Craftsman smooth interior doors c/w upgrade hardware

Flat stock interior trim w/ extended window sills

Upgrade lighting package w/ led bulbs

Custom benches/ storage at front entry & dining room

1,260 SQUARE FEET 45' x 28' DIMENSIONS

Custom craftsman exterior pillars & trim

Hardwood flooring throughout main living space & bed rooms

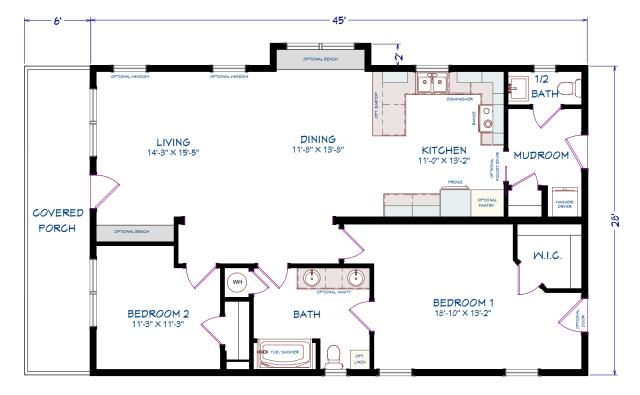
Ceramic tile in bathrooms & rear entry

Custom roof style w/ walk-up attic for storage

Upgrade plumbing fixtures & faucets

Upgrade kitchen cabinets & hardware

Appliances



2 BEDROOMS, 1.5 BATHROOMS 1260 SQ FT

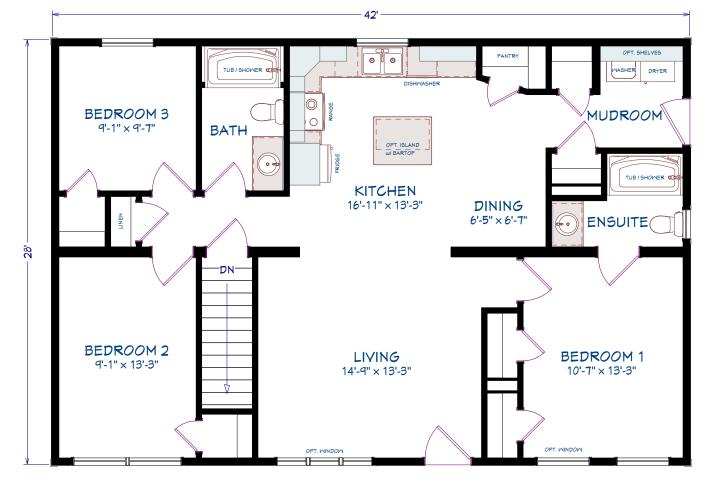
ML201 bungalow / ranch



3 BEDROOMS 2 BATHROOMS 1,176 SQUARE FEET 42' x 28' DIMENSIONS

OPTIONS

Large dormer Mulled living room window Second coach light Upper window grills 3 ½" Window trim Appliances Coloured front door



3 BEDROOMS, 2 BATHROOMS 1176 sq ft

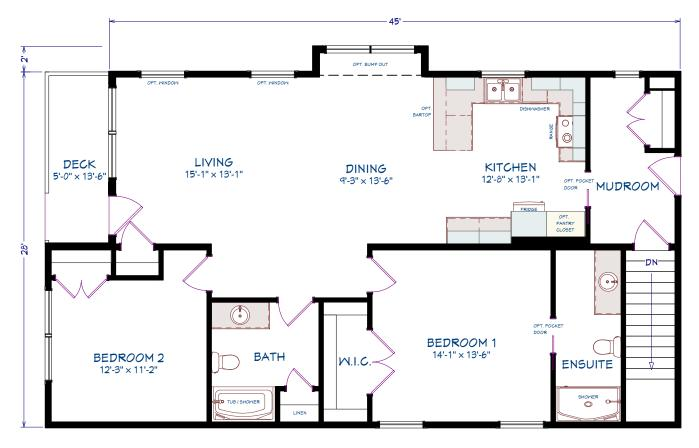
ML202 bungalow / ranch



2 BEDROOMS 2 BATHROOMS 1,330 SQUARE FEET 45'-50' x 28' DIMENSIONS

OPTIONS

5' Porch and railings Bump out Front door ¾ glass Additional living room windows 3 ½" Window trim Bedroom round top window Upper window grills Small gable round top window Stone vinyl siding Appliances



2 BEDROOMS, 2 BATHROOMS 1330 sq ft

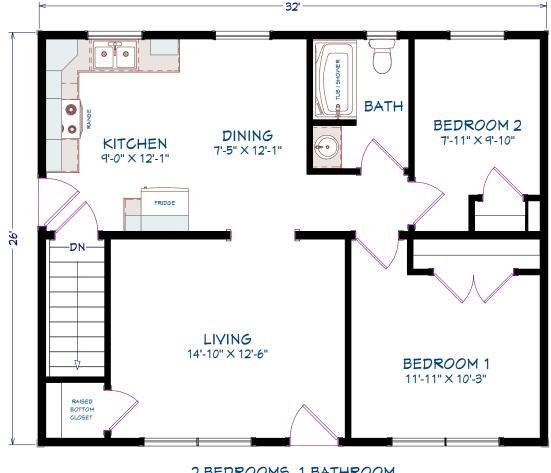
ML203 bungalow / ranch



2 BEDROOMS 1 BATHROOM 832 SQUARE FEET 32' x 26' DIMENSIONS

OPTIONS

Large dormer Eyebrow roof False pillars Front door ¾ glass Queen Anne window grills 3 ½" Window trim Extra exterior light Appliances



2 BEDROOMS, 1 BATHROOM 832 SQ FT

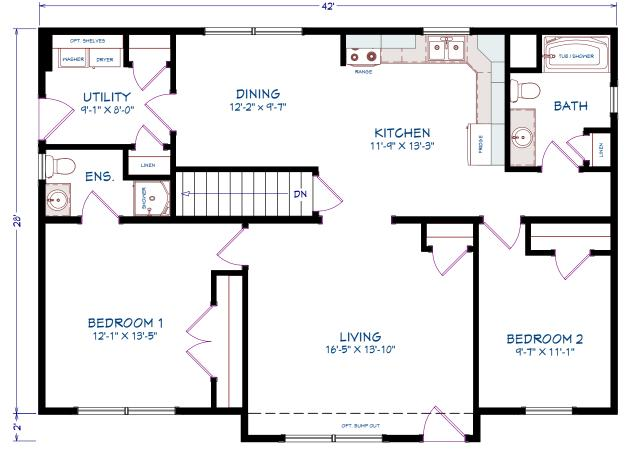
ML204 bungalow / ranch



2 BEDROOMS 2 BATHROOMS 1,176 SQUARE FEET 42' x 28' DIMENSIONS

OPTIONS

Living room bump out Large dormer Eyebrow roof Front door Window grills 5 ½" Window trim Window grills Shake vinyl siding Appliances



2 BEDROOMS, 2 BATHROOMS 1176 SQ FT

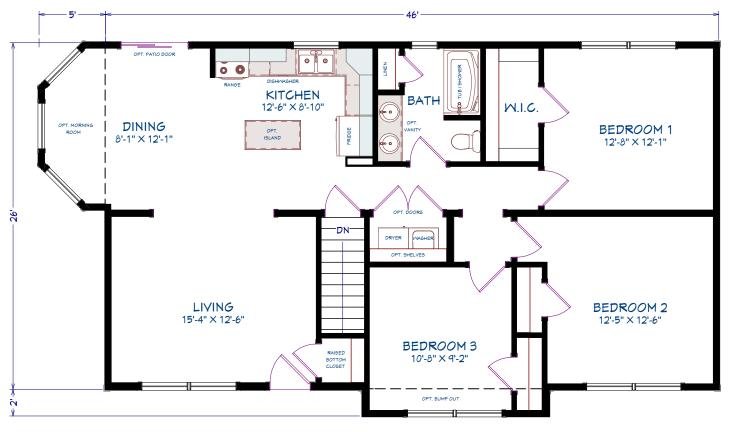
ML205 bungalow / ranch



3 BEDROOMS 1 BATHROOM 1,196 SQUARE FEET 46' x 26' DIMENSIONS

OPTIONS

Morning room Bedroom bump out Large dormer 3 ½" Window and door trim Coloured siding accessories Stone vinyl siding Appliances No window grills



3 BEDROOMS, 1 BATHROOM 1196 SQ FT

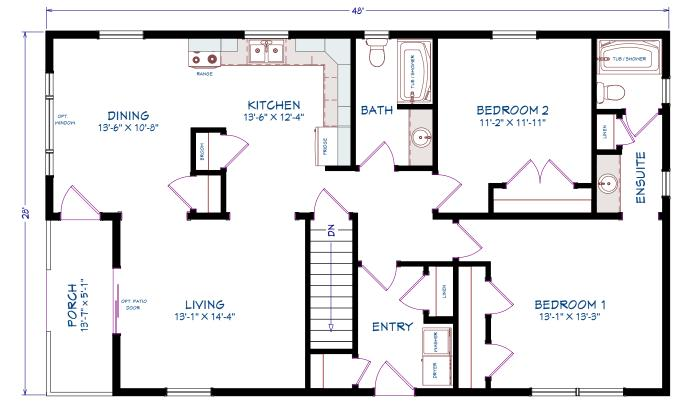
ML206 bungalow / ranch



2 BEDROOMS 2 BATHROOMS 1,274 SQUARE FEET 48'/43' x 28' DIMENSIONS

OPTIONS

Large dormer Eyebrow roof Dustpan roof Rear door glass Window and door colour Coloured siding accessories Patio door Picture window Exterior gable vent Shake vinyl siding Appliances



2 BEDROOMS, 2 BATHROOMS 1274 SQ FT

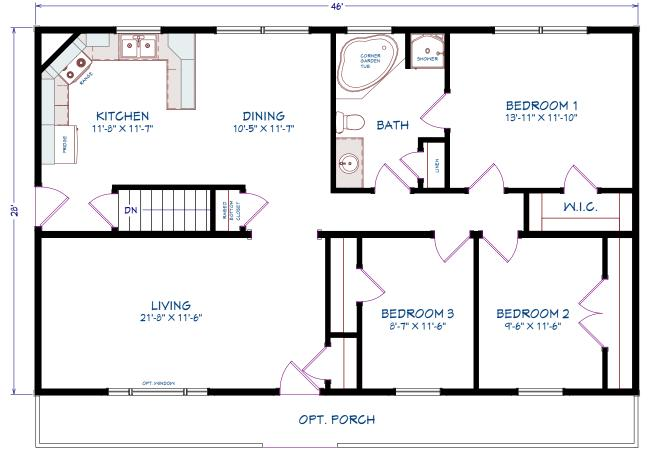
ML207 bungalow / ranch



3 BEDROOMS 1 BATHROOM 1,288 SQUARE FEET 46' x 28' DIMENSIONS

OPTIONS

Front porch Queen Anne window grills Full glass front door Patio door 3 ½" Window and door trim Appliances





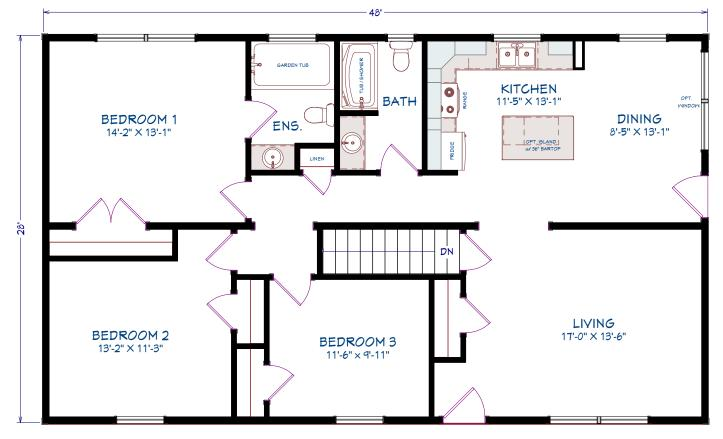
ML208 bungalow / ranch



3 BEDROOMS 2 BATHROOMS 1,344 SQUARE FEET 48' x 28' DIMENSIONS

OPTIONS

Large dormer Eyebrow roof Octagon louver Front door ¾ glass Window and door trim colour Coloured siding accessories Stone vinyl siding Extra coach light Second dining room window Upper window grills Appliances



3 BEDROOMS, 2 BATHROOMS 1344 SQ FT

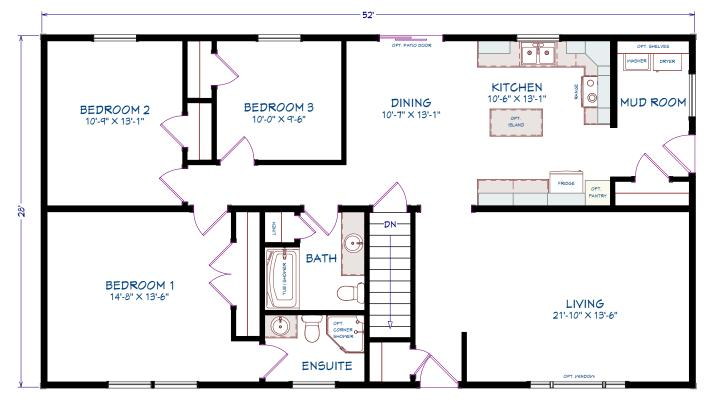
ML209 bungalow / ranch



3 BEDROOMS 2 BATHROOMS 1,456 SQUARE FEET 52' x 28' DIMENSIONS

OPTIONS

Large dormer Eyebrow roof Window and door trim colour Coloured siding accessories Patio door Extra coach light Living room picture window Queen Anne window grills Appliances



3 BEDROOMS, 2 BATHROOMS 1456 SQ FT

ML210 bungalow / ranch



3 BEDROOMS 2 BATHROOMS 1,568 SQUARE FEET 56' x 28' DIMENSIONS

OPTIONS

Large dormer Small dormer Pillars Front door 3/4 glass Window and door colour Coloured siding accessories Upper window grills 5 ½ Window trim Patio door Appliances



3 BEDROOMS, 2 BATHROOMS 1568 SQ FT

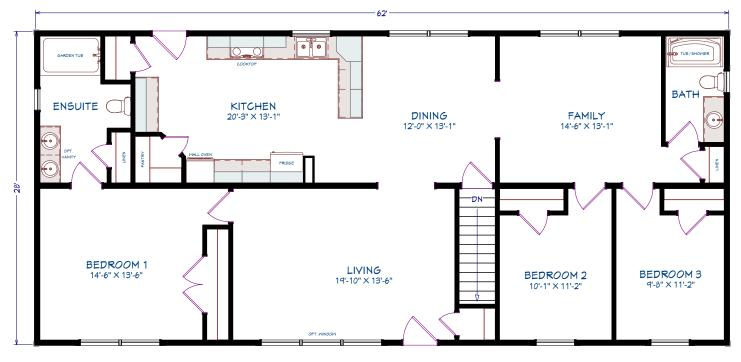
ML211 bungalow / ranch



3 BEDROOMS 2 BATHROOMS 1,736 SQUARE FEET 62' x 28' DIMENSIONS

OPTIONS

Large dormer Eyebrow roof Dustpan roof Front door ¾ glass Mulled living room window Upper window grills 5 ½" Window trim Shake vinyl siding Extra coach light Appliances



3 BEDROOMS, 2 BATHROOMS 1699 SQ FT

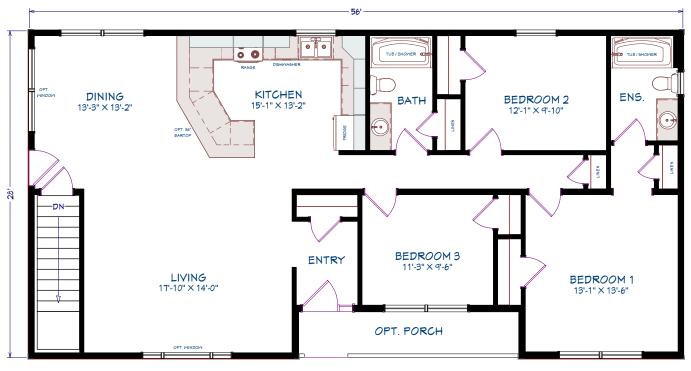
ML212 bungalow / ranch



3 BEDROOMS 2 BATHROOMS 1,492 SQUARE FEET 56' x 28'/24' DIMENSIONS

OPTIONS

Large dormer Gable vent Porch Front door sidelight Living room picture window Second dining room window Window and door colour Window pediments Stone vinyl siding Coloured siding accessories Appliances



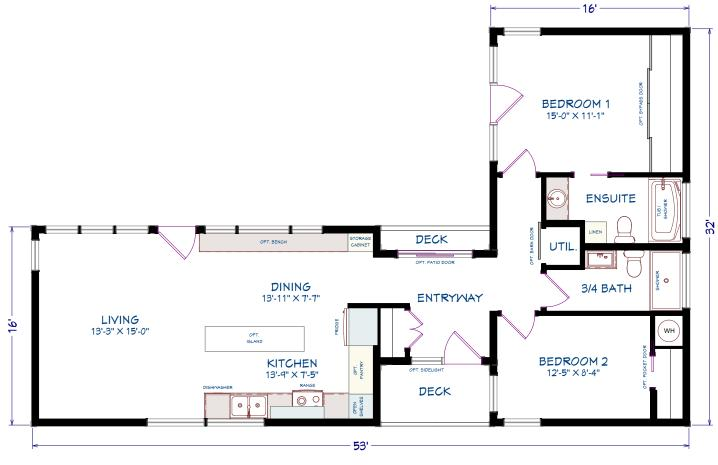
3 BEDROOMS, 2 BATHROOMS 1492 SQ FT

OASIS BUNGALOW / RANCH

1,104 SQUARE FEET 2 BEDROOMS 2 BATHROOMS OPTIONS Kitchen island Bench Pantry Oversized windows

Decks Optional doors Stone vinyl siding Appliances





2 BEDROOMS, 2 BATHROOMS 1104 SQ FT






WELCOME HOME

All Maple Leaf Home interiors are designed to your exact specifications. Built the way you want it, from flooring to appliances.

MAPLE LEAF + HOMES





MAPLE LEAF HOMES

You have the option of choosing from our large selection of some of the best designs in the industry or, if you have your own plans, we can work with you to build your home, your way.

Once you choose the floor plan you like, you get to pick your options. There are hundreds of options to choose from, everything from the colour of your siding to the hardware on your kitchen cabinets. We will build your home, your way.

To start designing your new home, visit our website at **www.mapleleafhomes.ca** to find a retailer in your area.

MAPLE LEAF # HOMES

655 Wilsey Road Fredericton, NB Canada, E3B 7K3 Tel 506 459 1335 Email hello@mlhomes.ca **NOTE:** Maple Leaf Homes reserves the right to make changes to this brochure without prior notice and without incurring any obligations to any previous, present or future customers as the result of any changes made.

RETAILER: